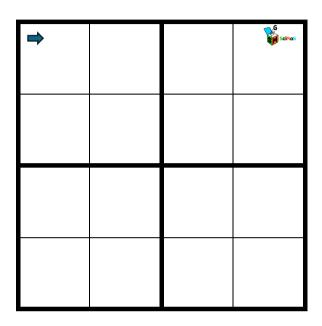


GAME: Assemble and play sudoku

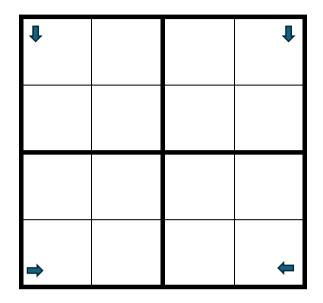
Scenario: Orient yourself in Sudoku



PLACE A FIGURE THAT IS LOOKING IN THE DIRECTION OF THE ARROW:
UPPER LEFT CORNER
MOVEMENT:
1 STEP FORWARD
TURN RIGHT SciMa6
1 STEP FORWARD
TASK:
WRITE NUMBER 4
MOVEMENT:
1 STEP FORWARD
TURN LEFT
1 STEP FORWARD
TASK:
WRITE NUMBER 3
MOVEMENT:
1 STEP FORWARD
TASK:
WRITE NUMBER 2
MOVEMENT:
TURN LEFT
2 STEPS FORWARD
TASK:
WRITE NUMBER 3



GAME: Assemble and play sudoku Scenario: Orient yourself in Sudoku



PLACE A FIGURE:

UPPER LEFT CORNER

MOVEMENT:

TURN LEFT

1 STEP FORWARD

TASK:

WRITE DOWN THE SOLUTION: 1+3

PLACE A FIGURE:

UPPER RIGHT CORNER

MOVEMENT:

3 STEPS FORWARD

TURN RIGHT

1 STEP FORWARD

TASK:

WRITE DOWN THE SOLUTION: 7-4

PLACE A FIGURE:

BOTTOM RIGHT CORNER

MOVEMENT:

3 STEPS FORWARD

TURN RIGHT

2 STEPS FORWARD

TASK:

WRITE DOWN THE SOLUTION: 8-6

PLACE A FIGURE:

BOTTOM RIGHT CORNER

MOVEMENT:

TURN RIGHT

3 STEPS FORWARD

TASK:

ciMa6

WRITE DOWN THE SOLUTION: 5-3

PLACE A FIGURE:

BOTTOM LEFT CORNER

MOVEMENT:

3 STEPS FORWARD

TURN LEFT

1 STEP FORWARD

TASK:

WRITE DOWN THE SOLUTION: 1-0

PLACE A FIGURE:

UPPER RIGHT CORNER

MOVEMENT:

3 STEPS FORWARD

TURN RIGHT

3 STEPS FORWARD

TASK:

WRITE DOWN THE SOLUTION: 9-8



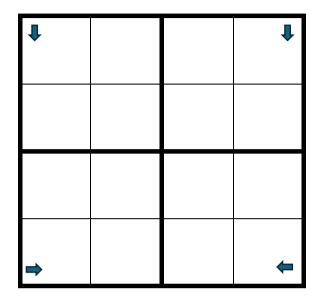








GAME: Assemble and play sudoku Scenario: Orient yourself in Sudoku



SciMa6

SciMa6

PLACE FIGURE:

UPPER LEFT CORNER

MOVEMENT:

2 STEPS FORWARD

TURN RIGHT

1 STEP FORWARD

TASK:

WRITE DOWN THE SOLUTION: 2+1

PLACE FIGURE:

UPPER RIGHT CORNER

MOVEMENT:

2 STEPS FORWARD

TURN RIGHT

2 STEPS FORWARD

TASK:

WRITE DOWN THE SOLUTION: 8-5

PLACE FIGURE:

BOTTOM RIGHT CORNER

MOVEMENT:

2 STEPS FORWARD

TURN LEFT

3 STEPS FORWARD

TASK:

WRITE DOWN THE SOLUTION: 3-2

PLACE FIGURE:

BOTTOM RIGHT CORNER

MOVEMENT:

1 STEP FORWARD

TURN LEFT

3 STEPS FORWARD

TASK:

WRITE DOWN THE SOLUTION: 1+3

PLACE FIGURE:

BOTTOM LEFT CORNER

MOVEMENT:

2 STEPS FORWARD

TURN LEFT

1 STEP FORWARD

TASK:

WRITE DOWN THE SOLUTION: 5-4

PLACE FIGURE:

UPPER RIGHT CORNER

MOVEMENT:

3 STEPS FORWARD

TURN RIGHT

3 STEPS FORWARD

TASK:

WRITE DOWN THE SOLUTION: 7-5







